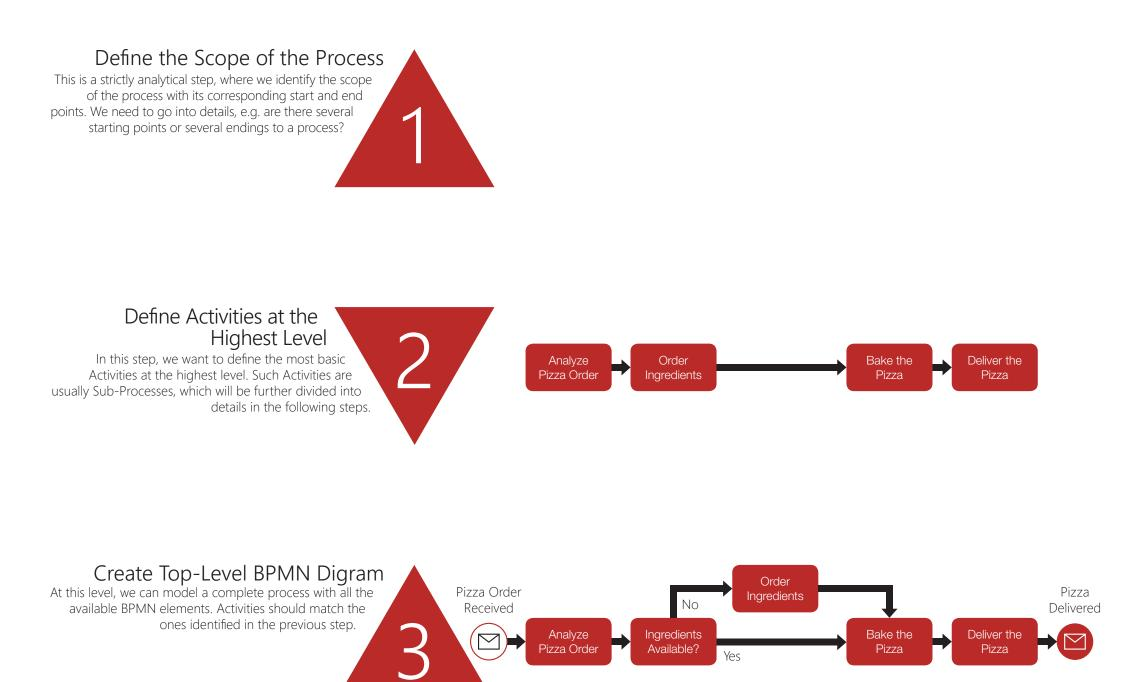
BPMN Methods: An Introduction to Top-Down Modeling

While BPMN specification ensures a wide variety of elements that can be used to create a desired model, it does not provide any methodology. However, the need to standardize the process of creating BPMN models created many methodologies by many different analysts. In this poster we summarized and extended the most basic steps, which are concurrent throughout most of the methodologies. Additionally, some basic examples are provided.



Expand Sub-Process

Each Sub-Process Activity from the top-level BPMN diagram gets its corresponding BPMN model, with all the necessary details. We can include additional Sub-Processes in our expanded diagram. If

necessary, we can also include lanes in the diagrams.





Is the Pizza

on Standard

Pizza laker

Ingredients


Transcribe the

Ingredients to

the Order Lis

Forward the

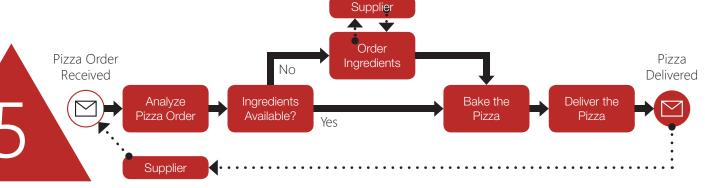
Order to the



Read the



In this step, we add additional participants in form of either black-box or white-box Pools, depending on the level of details we want to capture. We can represent the collaboration between the processes by using Message Flows. Number of messages in the Toplevel BPMN diagram should match the number of messages in the Sub-Process expansion.



Search for

Recipe

